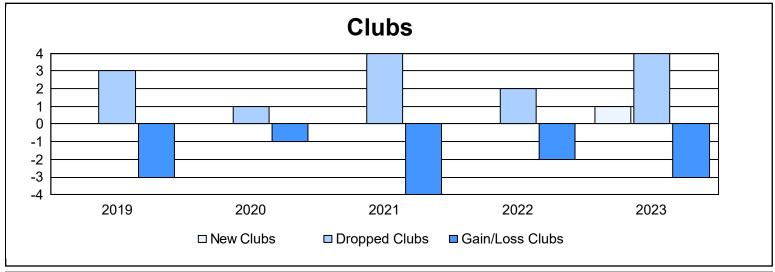
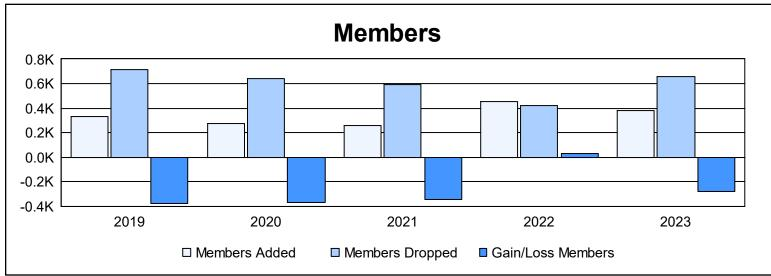
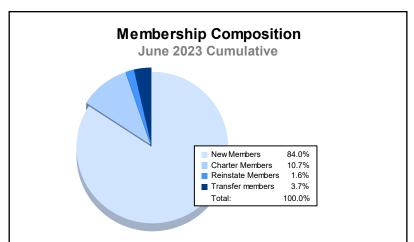
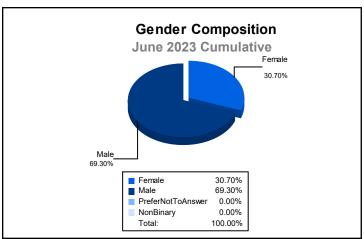
District 334 A As of June 2023 Cumulative

Year	New Clubs	Dropped Clubs	Gain/ Loss Clubs	New Members	Charter Members	Reinstate Members	Transfer Members	Total Member Added	Total Members Dropped	Gain/ Loss Members
2018-2019	0	3	-3	309	0	9	17	335	714	-379
2019-2020	0	1	-1	252	0	11	13	276	642	-366
2020-2021	0	4	-4	241	1	6	7	255	596	-341
2021-2022	0	2	-2	432	4	3	18	457	425	32
2022-2023	1	4	-3	321	41	6	14	382	659	-277
Average	0	3	-3	311	9	7	14	341	607	-266









MBR0065 Page 2 of 2 5/10/2024 0:27:31PM